
ICMmonitor

On-line PD monitoring system





- Versatile monitoring system for detecting partial discharge (PD) in various medium and high voltage assets
- Remote access with the monitoring web server (MWS) option for topical information about your asset's condition
- Excellent measurement results even under difficult environmental conditions thanks to effective noise cancelling techniques
- Partial discharge measurements according to IEC 60270
- Trending information for a reliable forecast and prevention of costly failures

DESCRIPTION

The ICM*monitor* continuously monitors the condition of the insulation system of your medium and high voltage assets and gives you the ability to analyse the acquired data.

The ICMmonitor combines three devices into one instrument: A spectrum analyser, an acoustic detector, and a partial discharge (PD) monitor. The combination of spectrum analyser and PD detector greatly expands the measurement possibilities when analysing the insulation systems in a noisy environment. Thus, the ICMmonitor offers continuous PD on-line monitoring even with a large amount of electrical noise.

The monitoring web server function (MWS) enables you to remotely access the ICM*monitor* instrument and shows topical information on your asset's condition. Additionally, you can receive an email notification in the case of system errors.

The ICM*monitor* can be used for monitoring the following assets:

- Power transformers
- Motors
- Generators
- Cable systems

ADVANTAGES

- Monitors your asset without interrupting your daily business
- Always keeps you informed and updated about your asset's condition with the monitoring web server option
- Versatile feature and accessory options enable you to perform various measurements with one instrument
- By analysing the collected trending data you can detect defects in an early state and prevent costly outages

STANDARD FEATURES

- PD spectrum analysis for the selection of frequency bands with less disturbances, resulting in an improved signal-to-noise ratio
- A built-in four-channel multiplexer offers scanning of three-phase systems or multiple sensors, with each measurement channel separately configurable.
- Effective noise gating for blocking phase-stable or phase-independent noises
- Automatic data acquisition and storing for trend analysis, alarming, and reporting
- UHF measurements

www.pdix.com

AVAILABLE OPTIONS

Power Diagnostix's ICM*monitor* is available with five different housing models, giving it flexible installation and a range of configuration options that can meet your specific needs.



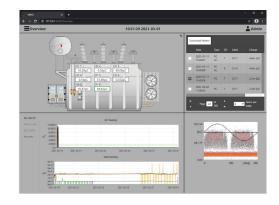
Available options are:

- Industrial monitoring cabinet with necessary supply and safety components pre-installed, suitable for outdoor installation
- 8- or 12-channel multiplexer
- Monitoring web server for web browser based remote access and control from everywhere in your network
- Mobile communication interface for remote access via UMTS
- Up to eight auxiliary 4–20 mA output signals for external monitoring purposes
- Up to six auxiliary inputs for 4–20 mA or 0–10 V signals
- IEC 61850 interface
- Built-in preamplifier
- Portable protective housing ICMoutlander
- Pre-installed control PCs or notebooks
- Expert software for PD pattern classification according to their PD faults

MONITORING WEB SERVER

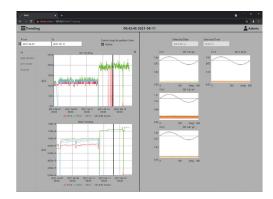
Power Diagnostix's monitoring web server (MWS) provides an Ethernet gateway for a platform-independent remote access to monitoring data recorded with the ICM*monitor*. Alarms triggered by the instrument can be reported by automated email to the responsible person.

Combined with an LTE mobile router, a secure remote access via the Internet can be provided.



Key features

- Key information at a glance via remote access
- Instant visualisation of event log and corresponding PD data
- Alarm notification via email
- Database export
- Built-in report generator
- Easy integration into customer's network



On-line PD monitoring system

MONITORING SOFTWARE

Main features

- Remote access to multiple monitoring instruments
- Automated data acquisition
- Long term trending, history structure
- Alarm handling
- Coloured PD pattern acquisition
- Connects via USB or TCP/IP

Trending information

- By clicking on the data points in the PD trend chart, the related phase-resolved PD patterns can be opened
- Axis parameters and time spans are user-configurable

Warnings and alarms

- Easy set-up of alarm levels and threshold parameters
- Real-time display of current alarms
- View of the PD patterns of corresponding alarm events

Recording and storage

- Real-time recording of PD data on request or when triggered by threshold violations
- Automated storage of PD data for in-depth post analysis



ACCESSORIES

A wide range of standard accessories are available to help you adapt the ICMmonitor to your specific monitoring situation and setup environment.

The following accessories are recommended:

Bushing adapters

Bushing coupling units

UHF sensors

Preamplifiers

Frequency converter units

Current transformers

Disturbance antennas

Coupling capacitors

DAkkS certified calibration impulse generators





For more details, as well as ordering information on our accessories, please refer to our accessories catalogue.

www.pdix.com

TECHNICAL DATA

Acquisition unit

Mains supply	Half 19-inch version: 100 to 240 V AC, 50–60 Hz (automatic)
	² / ₃ 19-inch version: 100 to 240 V AC, 50–60 Hz (automatic)
	19-inch enclosure version: 100 to 240 V AC, 50–60 Hz (automatic)
	Explorer case version: 90 to 264 V AC, 47 to 440 Hz (automatic)
	DIN rail version: 12 to 26 V DC, (external supply)
Line fuse	1.6 A (time lag)
Power requirements	Approx. 40 VA
Display type	Backlit LCD
Display size	120 mm x 64 mm
Display resolution	128 x 240 pixels b/w
Operation	10 buttons
Operation temperature	10 to 40 °C (non-condensing) 0 to 55 °C (optional)
Input impedance (AMP IN)	50 Ω 50 pF
A/D converter (PD)	8 bits (unipolar)
Size (W x H x D)	Half 19-inch version: 133 x 236 x 295 mm³ (incl. connectors)
	² / ₃ 19-inch version: 319 x 132.5 x 125 mm ³
	19-inch enclosure unit: 133 x 482.6 x 345/310 mm³ (depending on version)
	Explorer case version: 360 x 305 x 220 mm³ (closed)
	DIN rail mounting enclosure: 300(±1) x 109 x 137 mm³ (incl. connectors)
Weight	Approx. 1.6 to 5.6 kg (depending on installed options and enclosure)

Alarm relay

Contact rating	Models with 230 V AC supply voltage: 5 A/160 V AC, 5 A/30 V DC
	Models with 12/24 V DC supply voltage: 6 A/160 V AC, 6 A/30 V DC
Minimum contact load	Models with 230 V AC supply voltage: 100 mA/5 V DC
	Models with 12/24 V DC supply voltage: 10 mA/5 V DC

Standard PD mode

Lower cut-off (-6 dB)	40, 80, or 100 kHz (software controlled)
Upper cut-off (-6 dB)	250, 600, or 800 kHz (software controlled)
Input sensitivity	< 500 µV RMS/5 pC (without preamplifiers)
Gain range	1, 2, 4, 8, 10, 20, 200, 400, 800

Preamplifiers

Input impedance

RPA1/RPA1D/RPA1G/RPA4	10 kΩ 50 pF
RPA1L / RPA1H	1 kΩ 50 pF
FCU2 / RPA2	50 Ω 50 pF

Input sensitivity

RPA1/RPA1D/RPA1G/RPA4	< 50 μV RMS/0.03 pC
RPA1L	< 15 μV RMS/0.02 pC
RPA1H	< 40 μV RMS/0.05 pC
RPA2	< 800 μV RMS
RPA3	< 2 mV RMS
FCU2	< 200 μV RMS (46 dBμV)

Bandwidth

RPA1/RPA1D/RPA1G/RPA4	40 to 800 kHz
RPA1L/RPA1H	40 kHz to 20 MHz
RPA2	2 to 20 MHz
RPA3	200 MHz to 1 GHz
FCU2	100 MHz to 1800 MHz

Synchronisation / HVM

Synchronisation frequency	
Standard	5 to 320 Hz (automatic)
UHF mode	5 to 250 Hz (automatic)
Maximum voltage	200 V _{peak} (140 V RMS), 100 V RMS nominal
Input impedance	10 ΜΩ

www.pdix.com 4

ICMmonitor

On-line PD monitoring system

TECHNICAL DATA

Spectrum function

Input sensitivity	$< 5 \mu\text{V}$ RMS/0.5 pC (270 kHz bandwidth);
	$< 1 \mu V$ RMS/2 pC (9 kHz bandwidth)
Maximum input voltage	120 mV RMS (270 kHz bandwidth);
	5 mV RMS (9 kHz bandwidth)
Frequency range	100 kHz to 10 MHz (in steps of 10 kHz)
Bandwidth	9 kHz or 270 kHz
Measurement uncertainty	Typ. < 5%

Available communication interfaces

USB 2.0

LAN

RS232 (57.6 kBits/s)

ORI	DERING IN	NFORMATION
Product	Order no.	Options
4-channel ICMmonitor, 1/2 19-inch desktop housing	PX10301	8-channel multiple
4-channel ICMmonitor, ² / ₃ 19-inch rack mounting enclosur	e PX10371	8-channel multiple
4-channel ICMmonitor, 19-inch rack mounting enclosure	PX10378	12-channel multip
4-channel ICMmonitor, DIN rail mounting enclosure	PX10370	Built-in monitoring
4-channel ICMmonitor, DIN rail mounting enclosure without display	PX10372	External monitorin
4-channel ICM <i>monitor</i> , portable Explorer case	PX10372	Mobile communic
8-channel ICM <i>monitor</i> , portable Explorer case	PX10308	2-years VPN licens
12-channel ICM <i>monitor</i> , 19-inch desktop housing	PX10377	10-years VPN lice IEC 61850 interface
Cable set for permanent outdoor installation (e.g., transformers and switchgear)	PX17023	Four auxiliary outp
Cable set for permanent indoor installation (e.g., rotating machines and cables)	PX17199	Eight auxiliary out
Cable set for portable ICM <i>monitor</i> with 4-channel multiplexer	PX17048	Six auxiliary inputs Industrial monitori
Cable set for portable ICM <i>monitor</i> with 8-channel multiplexer	PX17117	Temperature conti monitoring cabine
Software	Order no.	Remote control co software
ICMmonitor control software	PX19003	IP65 protective ho
ICM <i>monitor</i> device driver license for an additional instrument	PX19023	Set of measuring
ICMexpert software for PD pattern classification	PX19002	and must be ord

Options	Order no.
8-channel multiplexer (eight PD inputs, one sync. input)	PX10306
8-channel multiplexer (eight PD inputs, eight sync. inputs)	PX10302
12-channel multiplexer (twelve PD inputs, one sync. input)) PX10303
Built-in monitoring web server MWS	PX90048
External monitoring web server MWS, DIN rail mountable	PX90054
Mobile communication interface MCI2	PX90058
2-years VPN license for mobile communication interface	PX90059
10-years VPN license for mobile communication interface	PX90063
IEC 61850 interface	PX10420
Four auxiliary outputs	PX10356
Eight auxiliary outputs	PX10354
Four auxiliary inputs	PX10352
Six auxiliary inputs	PX10407
Industrial monitoring cabinet PDMAR500	PX90044
Temperature control system for industrial monitoring cabinet	PX90056
Remote control computer system with pre-installed software	PX90000
IP65 protective housing ICMoutlander	PX10381
Set of measuring cables is NOT included with the in and must be ordered separately.	strument

SALES OFFICE

Power Diagnostix Systems GmbH Vaalser Strasse 250 52074 Aachen, Germany T +49 241 74927 E support@pdix.com

ICMMONITOR_DS_E1.06

www.pdix.com

Technical changes reserved ISO 9001, ISO 14001 ISO 17025, ISO 45001

